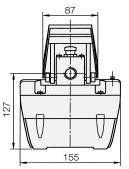


Hydro-Pneumatic Pump Unit

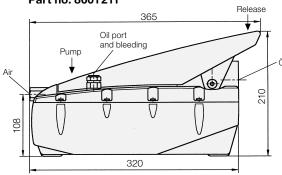
for single and double-acting cylinders max. operating pressure 500 bar



For single-acting cylinders



Part no. 8601211



Application

The hydro-pneumatic pump unit is particularly suitable for smaller hydraulic clamping and assembly fixtures with single or double-acting hydraulic elements.

Description

Single-acting version

The single-acting hydro-pneumatic pump unit is manually operated. Only by operating the pedal will the fixture be clamped or unclamped. The pump delivers oil as long as the desired operating pressure is obtained. Air pressure is adjusted by a pneumatic service unit. Oil pressure is maintained by an integrated check valve. The pump does not automatically supply oil in case of leaks!

Double-acting version

By pushing the pedal, the connected doubleacting hydraulic cylinders are extended or retracted according to the position of the manual 4/3 directional control valve. The pedal has to be pushed as long as the cylinders are in its final position and the desired oil pressure is obtained. After release of the pedal, the pump does not re-deliver in case of pressure drop on the oil side! The pedal can be locked by the laterally-arranged pin with the description "PUSH INTO LOCK", thereby the pump is continuously supplied with air. In this case the cylinders are exclusively activated by the manual 4/3 directional control valve. Small leaks are compensated by the pump and the oil pressure is maintained constantly.

Important note

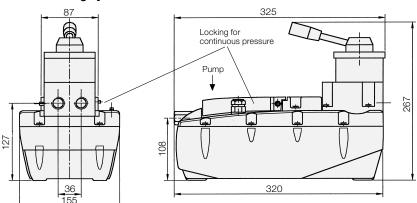
For permanent industrial use we recommend the hydro-pneumatic pump as per data sheet D 8.600.

Delivery

The hydro-pneumatic pump unit is delivered with oil filling ready for connection. Preparation of the compressed air is made by an external service unit. Use of a lubricator is not required!

*) On request, the max. operating pressure can be limited.

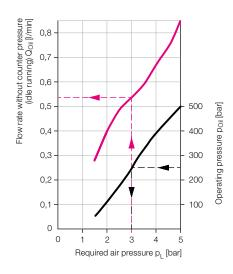
For double-acting cylinders



Part no. 8601221

Advantages

- Suitable for mobile use
- Integrated safety valve avoids pressure increase over 500 bar independantly of the air pressure
- No health hazard oil mist when operating with non-lubricated air



Example: For an operating pressure of $p_{Oil} = 250$ bar an air pressure of $p_l = 3$ bar is adjusted at the preceding service unit. The flow rate Q_{Oil} (without counterpressure) is approx. 0.54 l/min.

Technical data Max. flow rate

	[l/min]	0.85
Max. operating pressure*)	[bar]	500
Min. operating pressure	[bar]	50
Max. air pressure	[bar]	5
Min. starting presssure	[bar]	1.5
Max. air consumption	[NI/min]	400
Transmission ratio		1:100
Max. oil volume	[1]	2.5
Usable oil volume	[1]	2.1
Connecting thread	[oil + air]	G1/4
Viscosity range [10	$-6 \text{ m}^2/\text{s}$	10 – 500
Recom. viscosity grade as per DIN 51519		ISO VG 22
Recom. hydraulic oil as per DIN 51524		HLP 22
Noise level	75	db (A) / 1m
Single-acting version		
Weight		6.3 kg
Part no.		8601 211
Double-acting version		
Weight		6.8 kg

[cm3/s]

14.16

Accessories

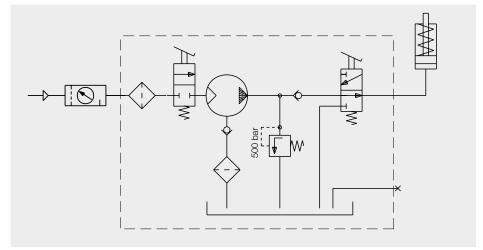
Part no.

Service unit	
Part no.	9511 005
Pressure gauge (600 bar)	
Part no.	9846000
Pressure gauge union	
Part no.	9208040

8601221

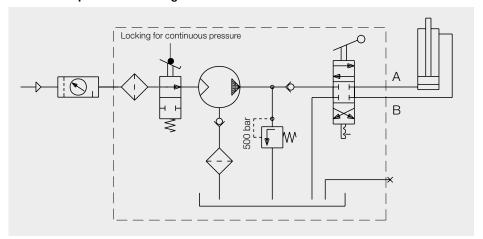
Circuit example: single-acting version

Part no. 8601211



Circuit example: double-acting version

Part no. 8601221



Subject to modifications