





#### **Fixture Clamp with Fixed Jaw**

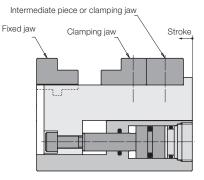
# max. clamping force 9.5 kN, jaw width 40 mm, double acting, max. operating pressure 250 bar



#### Advantages

- Very compact design
- High rigidity and precision
- Strokes 5 and 30 mm
- Double-acting function
- Fixtures without tubes possible
- Exchangeable jaws
- Pneumatic contact or seat control in the fixed jaw possible
- Good swarf protection
- Port for central lubrication
- Mounting position: variable

#### Function



#### Application

The fixture clamps are used for machining of dimensionally stable workpieces in single or multiple clamping fixtures.

Due to their compact design they can be arranged in a very limited space.

Fixture clamps are especially suitable for series manufacturing in automated mode.

The double-acting cylinder function combined with central lubrication and good swarf protection guarantees a high process safety.

#### Description

The fixture clamp with fixed jaw consists of a very small basic body with integrated hydraulic cylinder which actuates the movable jaw.

All threads and ports are at the bottom to allow a space-saving arrangement of several clamping points in a very limited space.

If fixing from below is not possible an adaptor plate for manifold mounting or tube connection is available. As accessory also blanks of clamping jaws are available for adaptation to the workpiece contour.

The fixed jaw can be equipped with a pneumatic seat control.

#### Important notes

The fixture clamp is only suitable for exterior clamping.

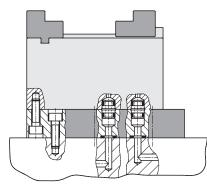
Lubricate at the latest after 500 clamping cylces the clamping slide via the central lubrication. Never use the complete clamping stroke to guarantee safe clamping of the workpiece.

Max. operating temperature 80 °C.

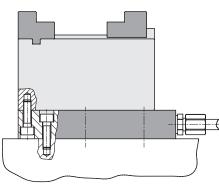
Operating conditions and other data see data sheet A 0.100.

#### Fixing from above

with accessory adaptor plate **Drilled channels** 

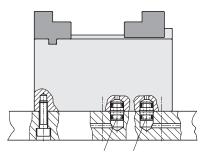


#### **Fitting connection**



Fixing from below

#### Drilled channels




Connecting insert

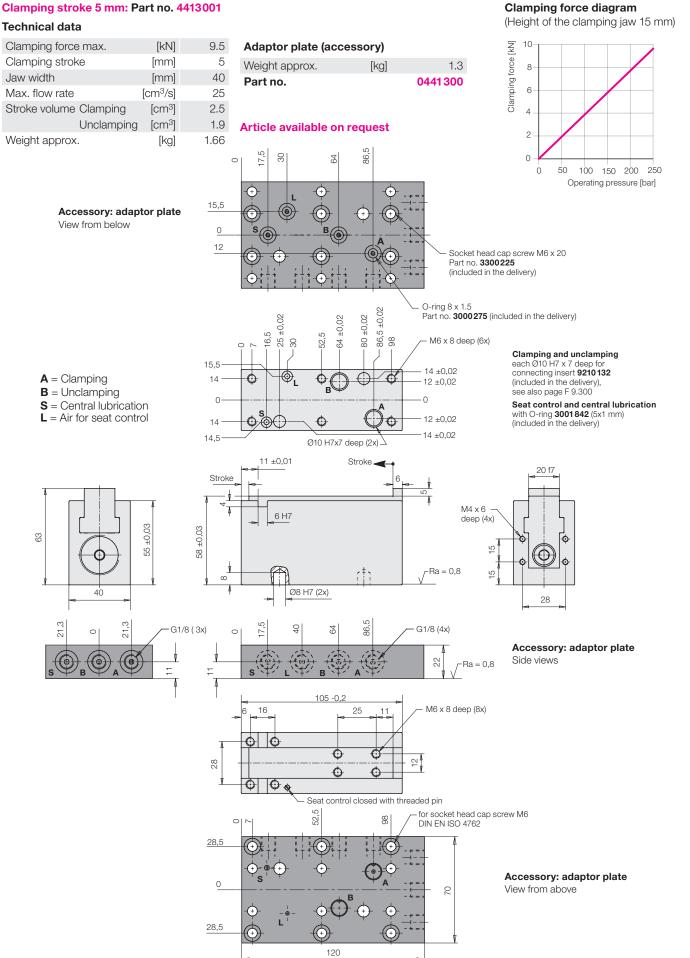
#### Accessories

Fixed jaw, clamping jaws and adaptor plate are not included in the delivery of the fixture clamp and have to be ordered separately as accessory.

#### Application example

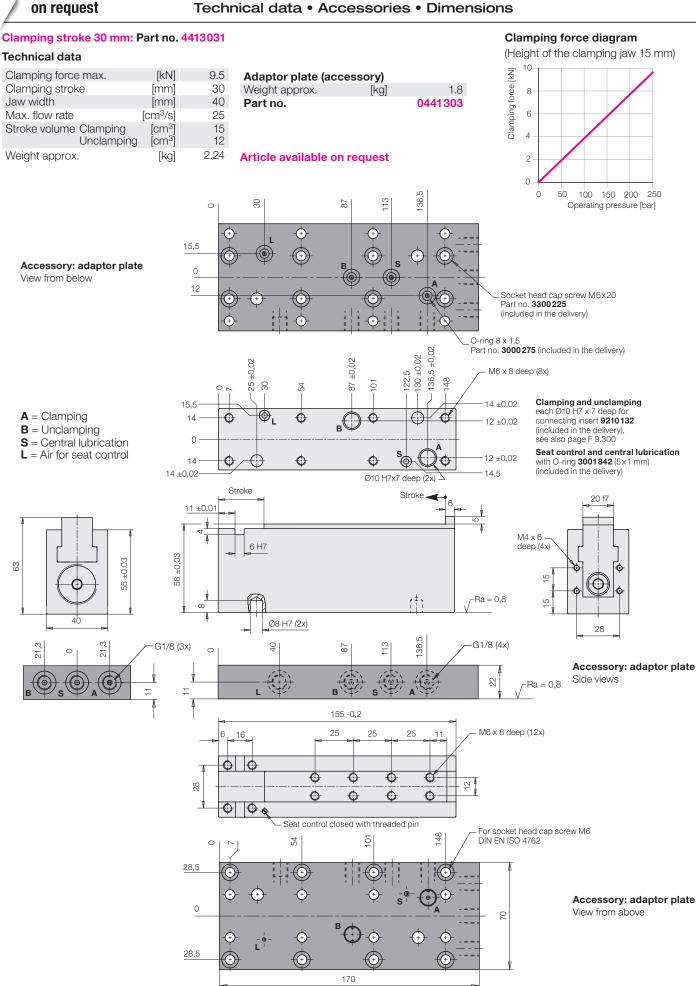
Clamping fixture for a pedal of a freight vehicle.





2

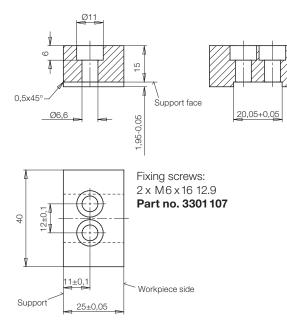




#### Accessory - clamping jaws

Versions	Clamping jaw blanks
Material	16 MnCr5 smooth

#### Clamping jaw: Part no. 3548070



#### Self-made clamping jaws

Clamping jaws and fixed jaws are manufactured according to the contour of the workpiece to be clamped.

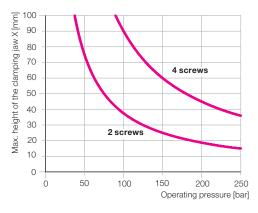
The max. height of the clamping jaw X at 250 bar operating pressure is indicated in the below chart.

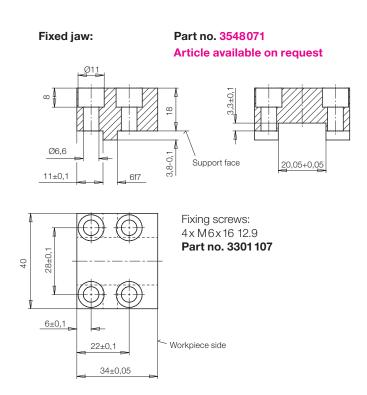
If the operating pressure is lower, the clamping jaws and the fix jaws can be designed higher as per the below diagram.

### Max. height of the clamping jaws X at max, operating pressure of 250 bar

at maxi operating precedure er 200 bar	
Fixing screws	M6x16-12.9
for clamping jaws	
X [mm] with 2 screws	15
X [mm] with 4 screws	36

## Max. height of the clamping jaw X as a function of the operating pressure





#### Important note

The clamping jaws must always be supported by the provided support, since the fixing screws are not in the position to compensate the generated clamping forces.

#### Fixing of the clamping jaws

