

Control Modules

for modulub modules



Application

Electronic control module for one moduhub module and one operating element.

Note

The mains cable 230 VAC for power supply of the control module is not included in our delivery; it can be ordered separately as an accessory.

Material

Body: ABS

Fixing and installation

The control module is fixed with 4 screws M6 at the external clips. Operating elements, mains cables and lifting modules are connected with plug connections secured by screws to the control module.

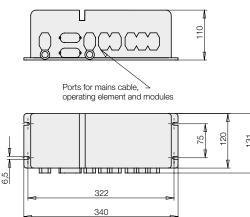
Control modules with memory function or synchronization control are equipped with a setting mode that allows the operation of lifting modules with different force levels and stroke lengths with the control.

During the first start up, the setting mode has to be activated by the user. The control automatically adapts itself to the connected lifting module.

The process in detail, see operating manual.

Dimensions

For 1 module with memory function



Advantages

- Power supply and control in one device
- Plug-in connections for all devices to be connected
- Voltage supply 230 VAC
- Mains connection with shaped plug
- Compact and sturdy version
- Overload protection device

Description

The control module is used for power supply and control of one modulub lifting module with one operating element (as per data sheet M 8.203).

Variant

Ergonomically reasonable working heights for persons of different height as well as differently defined, reproducible nominal working heights within an assembly process can be stored with the memory function. The memory function allows to store up to five height positions of the lifting module. These can be recalled again and again or newly stored.

Operation is made via a hand panel that allows to store the height positions as well as to call them. Due to safety reasons, a movement is always made by touch control.

moduhub

Control module

for 1 moduhub module with memory function Part no. 3821 XXX



Combinable with the modules

 Lifting modules as per data sheet M 4.XXX



Part numbers

Control module	Part no.
for 1 module with code letter E	3821 246

Part no.
3821 415M

Technical data

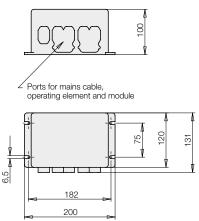
Supply voltage	230 V AC, 50 cycles
Operating voltage	24 V DC
Rating	240 VA
Electronic current limitation	10 A
Duty cycle	15 % – 1.5 min ON
Protection class	II
Code class	IP 66
Electrical connections	Plug connection secured by screw

Required accessories

Electrical operating elements, lines and connectors as per data sheet M 8.203

Dimensions

For 1 module



Römheld GmbH · Postfach 1253 · 35317 Laubach, Germany · Tel.: +49(0)6405 / 89-0 · Fax: +49(0)6405 / 89-211 · info@roemheld.de

Actual issue see www.roemheld-group.com

Control modules for 2, 3 or 4 *moduhub* modules – with synchronization control – memory function



Application

Electronic control module for 2, 3 or 4 *moduhub* modules with synchronization control and one hand panel or foot switch.

Note

The mains cable 230 VAC for power supply of the control module is not included in our delivery; it can be ordered separately as an accessory.

Material

Body: ABS

Fixing and installation

The control module is fixed with screws M6 at the external clips.

Mains cables, operating elements and lifting modules are connected with plug connections secured by screws to the control module.

Advantages

- Power supply and control for 2, 3 or 4 modulub modules and one hand panel or foot switch in one device
- Simple start up of installations with modules with synchronization control
- Plug-in connections for all devices to be connected
- Voltage supply 230 VAC
- Simple mains connection with shaped plug
- Compact design and sturdy version

Description

The control module is used for power supply and control of either 2, 3 or 4 *moduhub* lifting modules with one operating element.

Accessory

Electrical operating elements, lines and connectors as per data sheet M 8.203

Variants

Control modules with additional connections for external limit switches are available on request.

Important note!

When using lifting modules with synchronization control, the following conditions must be met.

- All lifting units must be arranged parallel to each other and aligned. Especially in case of high loads on the system, considerable friction forces can occur in case of insufficient parallelism due to deformation of the system which can impair their function.
- The load must be located so that a small difference in height of the lifting modules cannot lead to a possible danger of persons or forced conditions between the lifting modules.
- A bearing with longitudinal compensation transverse to the lifting modules (fixed bearing-floating bearing) or an elastic buffer between the lifting modules and the fixtures is recommended.

moduhub

Control module for 2, 3 or 4 moduhub modules Part no. 3821 41XX



- Combinable with the modules • Lifting modules
- as per data sheet M 4.301

Part numbers

Control module	Part no.
for 2 modules with synchroniza- tion control with code letter G	3821416
for 3 modules with synchroniza- tion control with code letter G	3821417
for 4 modules with synchroniza- tion control with code letter G	3821418

Control module

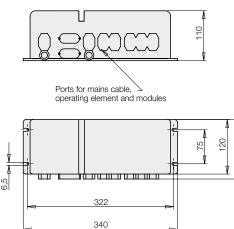
with memory function (5 Pos.)	Part no.
for 2 modules with synchroniza- tion control with code letter G	3821 416M
for 3 modules with synchroniza- tion control with code letter G	3821 417M
for 4 modules with synchroniza- tion control with code letter G	3821 418M

Technical data

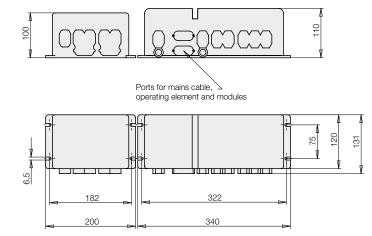
Supply voltage	230 V AC, 50 cycles
Operating voltage	24 V DC
Rating	240/480 VA
Electronic current limitation	depending on the version: 11 A or 22 A
Duty cycle	15 % – 1.5 min ON
Protection class	
Code class	IP 66
Electrical connections	Plug connection secured by screw

Dimensions





For 3 or 4 modules



33

2