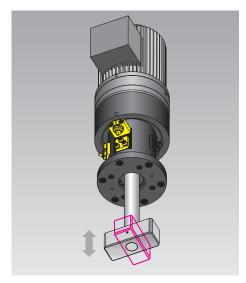


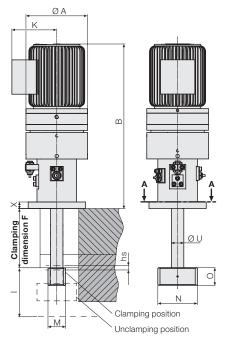
Swivel and Pull Clamps

electro-mechanical, self-locking, with position monitoring, clamping force 70 and 160 kN, clamping stroke up to 15 mm

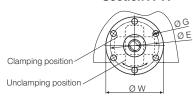


Advantages

- High adaptability to varying clamping edge heights (clamping stroke up to 15 mm)
- Variable tie rod length
- High operational safety by position monitoring and automatic motion sequence
- Central operation of all clamping elements
- Compact and sturdy design
- Resistant to high mechanical loads
- Shock-resistant up to a max. ram acceleration of 12 g
- Suitable for retrofit and for installation in original equipment



Section A-A

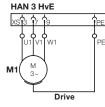


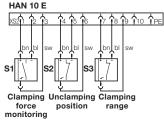
Application

Automatic clamping of dies


- on the press ram
- on blank holders
- at environmental temperatures up to max. 70 °C

Terminal connections





Application example



Electro-mechanical swivel and pull clamps mounted on a double-column press.

Description

The rotation of the motor is converted into a swivelling movement and a stroke of the tie rod by the flexspline gear and the lead screw.

For clamping, the tie rod is swivelled by 90°, starting at the unclamping position, and pulled towards the clamping position.

The clamping force and the clamping and unclamping positions are monitored by inductive proximity switches.

The clamping force is maintained by self-locking.

Technical data

Clamping force	[kN]	70	160
Max. static force	[kN]	110	300
Clamping speed	[mm/s]	3.8	4.1
Motor voltage	[V/Hz]	400/50	400/50
Motor rating	[kW]	0.55	1.1
Nominal current motor	[A]	2.1	3.55
Α	[mm]	140	195
В	[mm]	374	500
E	[mm]	110	160
G	[mm]	13.5	13.5
Clamping stroke hs	[mm]	10	15
Swivelling stroke	[mm]	25	40
Installation space I	[mm]	90	135
K	[mm]	102.0	112.5
M	[mm]	40	60
N	[mm]	90	90
0	[mm]	40	65
U	[mm]	28	40
W	[mm]	130	180
Χ	[mm]	15	20
Part no.		826430101	826460101

Please specify the clamping dimension F when ordering.

Other T-slots, clamping dimensions, clamping forces and motor voltages are available on request.